
# Landscaping Made Easy

Mary Parish

Sunset Gardens

Email: sunsetgallc@gmail.com

## Experience



#### **ENTRANCE GARDENS**

An appealing entrance can help direct campers to office areas for checking in. The key here is balance.





#### **VERTICAL ELEMENTS**

Arbors, obelisks, wagon wheels, trees, vintage farm equipment, sculptural elements or old even an old truck provides visual interest




### COLOR

colorful plantings can attract attention, these can either be large planters, or hanging baskets.



# Color



#### **ELEVATION CHANGES**


This includes the use of berms (mounds of soil) and or rocks and boulders, retaining walls, raised planters.

Adding berms can allow you to improve the existing soils and add visual interest.



#### HARDSCAPE-


includes paving surfaces, fire pits, pergolas, boulders, planters, retaining walls, seat walls, pillars etc.






#### **PLANTERS**

Whiskey barrel planters, old water troughs, old farm feeders, buckets, old cowboy boots with succulents.










What to choose, sun or shade, annuals or perennials, deer problems, wet sites, dry sites, harsh sites.





Establish who will be in charge of the watering and how often, where is the nearest watersite? Make it convenient to water or it may not happen.

What to use, options include shredded barks, pine needles, pine bark, wood chips, leaf mulch

Mulch can help with this, also weed barrier and rock, Preen-preemergent weed control, Corn Gluten products Make it easy,
Miracle Gro type
product, slow
release products
like Osmocoat

### Resources

Bachmanswholesale.com

On left side menu click on Plants for special situations

## Garden in Winter

